

June 2021

Dear Parents,

Welcome to Third Grade! I am pleased to welcome your child into my class this fall! Our third-grade year will be filled with adventure, learning, and most of all- fun!

A few perks to look forward to next fall are outdoor learning, lots of hands-on activities, class-room team-building and quiet time for reflection. Third graders also get to run our St. Francis School Store, hatch live chickens and complete servant-leadership projects. There is a lot of fun & learning on the way so relax and rest up this summer!

This summer, I would love for my students to keep reading. I hope to build their love of literature, and I can't wait to hear of the adventures they have taken through her summer-reading book! Please have them choose a fictional book that is appropriate to their reading level. When they have completed the book, I would like for them to fill out the attached "Cheeseburger Book Report". Additionally, please have them brush up on math facts to help them recall things more easily in the fall. If this should happen to be misplaced, it can be found on our class website!

Should you have any questions, please don't hesitate to reach out to me. My email address is: [negronc@stfrancisschoolnh.org](mailto:negronc@stfrancisschoolnh.org).

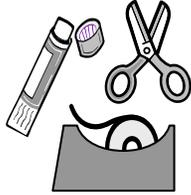
I am wishing you a fun-filled summer and look forward to seeing you in the fall!

Sincerely,

Mrs. Negron

# Cheeseburger Book Report

## Assembling Directions

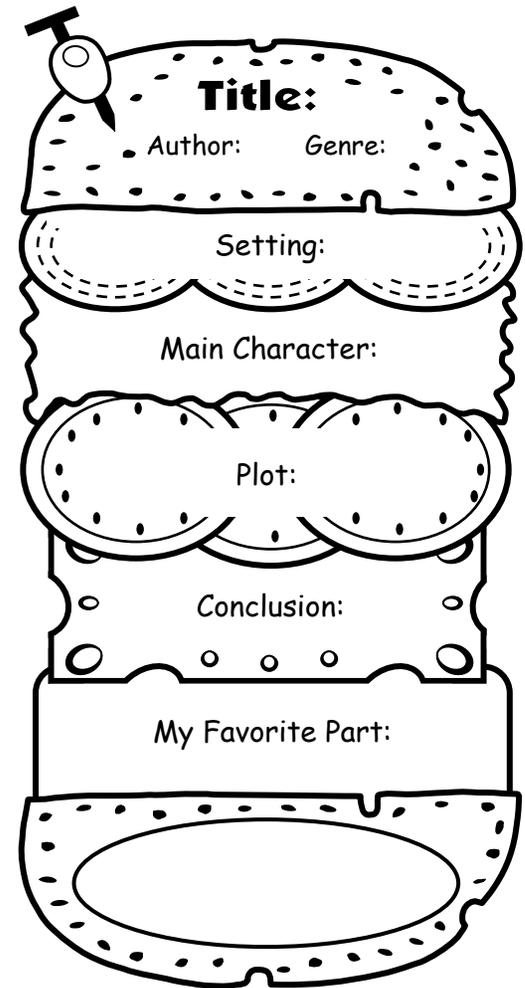


### Materials Needed:

<input type="checkbox"/> First Draft	<input type="checkbox"/> Pencil or Pen
<input type="checkbox"/> Final Draft Templates	<input type="checkbox"/> Color Pencils/Markers
<input type="checkbox"/> Evaluation Rubric	<input type="checkbox"/> Scissors, Glue, and Tape



1. Using your edited First Draft, complete the writing sections in your cheeseburger templates.
2. Draw and color a picture in the bottom section of the bun.
3. Color all of the layers of your cheeseburger.
4. Cut out the four sections of the cheeseburger along the solid black lines.
5. Glue the bun and onion on top of the lettuce.
6. Glue the lettuce and tomato on top of the cheese.
7. Glue the cheese on top of the meat and bun.
8. Turn your cheeseburger over and tape the back sections to make sure that they are secure and will not fall apart.



# Cheeseburger Book Report

Name: \_\_\_\_\_

Due Date: \_\_\_\_\_

## First Draft:

**Title:** \_\_\_\_\_

**Author:** \_\_\_\_\_

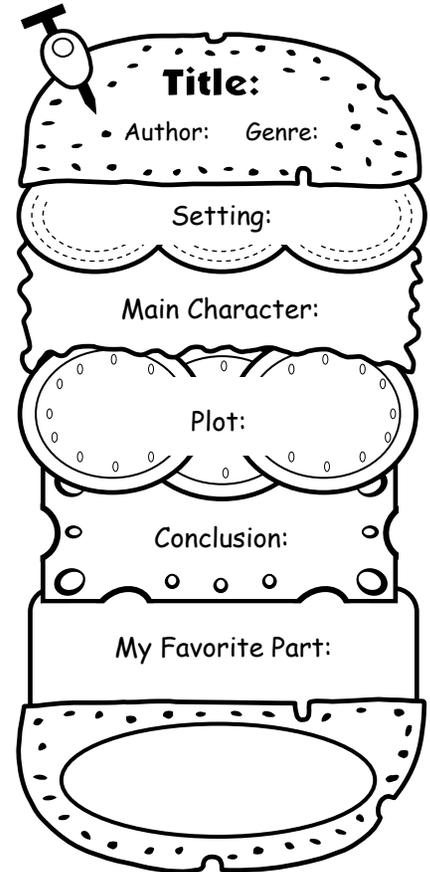
**Genre:** \_\_\_\_\_

The setting is when and where the story takes place.

**Setting:** \_\_\_\_\_  
\_\_\_\_\_  
\_\_\_\_\_  
\_\_\_\_\_

The main character is who the story is about.

**Main Character:** \_\_\_\_\_  
\_\_\_\_\_  
\_\_\_\_\_  
\_\_\_\_\_  
\_\_\_\_\_




The plot is the main events and actions that happen in the story.

**Plot:** \_\_\_\_\_  
\_\_\_\_\_  
\_\_\_\_\_  
\_\_\_\_\_  
\_\_\_\_\_

The conclusion is the ending of the story.

**Conclusion:** \_\_\_\_\_  
\_\_\_\_\_  
\_\_\_\_\_  
\_\_\_\_\_  
\_\_\_\_\_



Describe your favorite part of this book.


**My Favorite Part:** \_\_\_\_\_  
\_\_\_\_\_  
\_\_\_\_\_  
\_\_\_\_\_  
\_\_\_\_\_

✓ Remember to proofread and edit your first draft for mistakes in spelling, punctuation, capitalization, and grammar.

# Cheeseburger Book Report

Cut out the four cheeseburger templates along the black solid lines.

Color the cheeseburger bun light brown, the olive green, and the onion yellow, purple, or white.



Title:

Author: \_\_\_\_\_

Genre: \_\_\_\_\_

Setting: \_\_\_\_\_

\_\_\_\_\_  
\_\_\_\_\_  
\_\_\_\_\_

©Unique Teaching Resources

Color the lettuce green and the tomato red. Glue the bun and onion on top of the lettuce.

Main Character: \_\_\_\_\_

---

---

---

---

Plot: \_\_\_\_\_

---

---

---

---

# Cheeseburger Book Report

Color the cheese yellow or orange.

Glue the tomato on top of the cheese.

Glue the cheese on top of the meat.

Conclusion: \_\_\_\_\_

\_\_\_\_\_

\_\_\_\_\_

\_\_\_\_\_

\_\_\_\_\_

My Favorite Part: \_\_\_\_\_

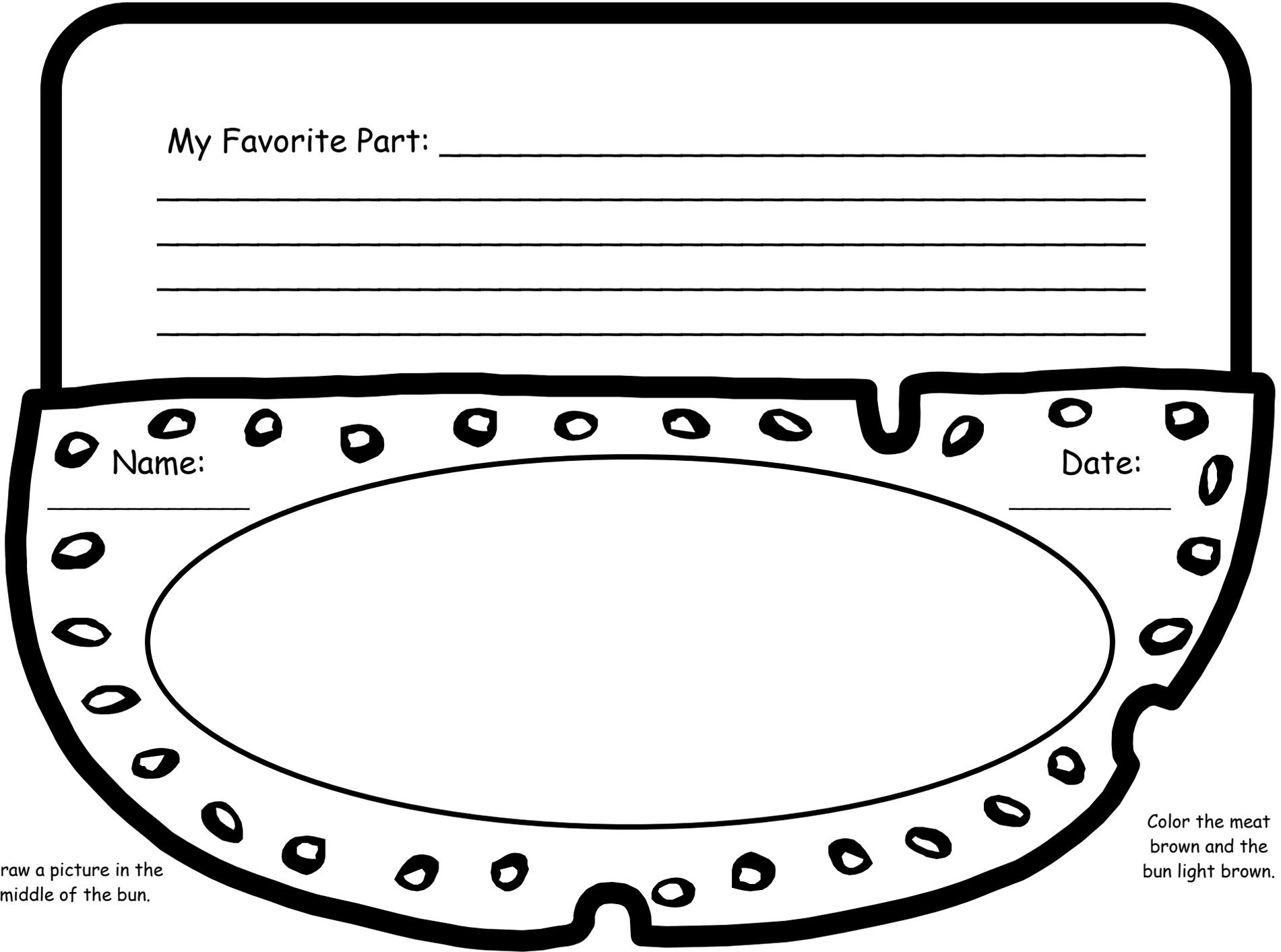
\_\_\_\_\_  
\_\_\_\_\_  
\_\_\_\_\_

Name: \_\_\_\_\_

Date: \_\_\_\_\_

Draw a picture in the middle of the bun.

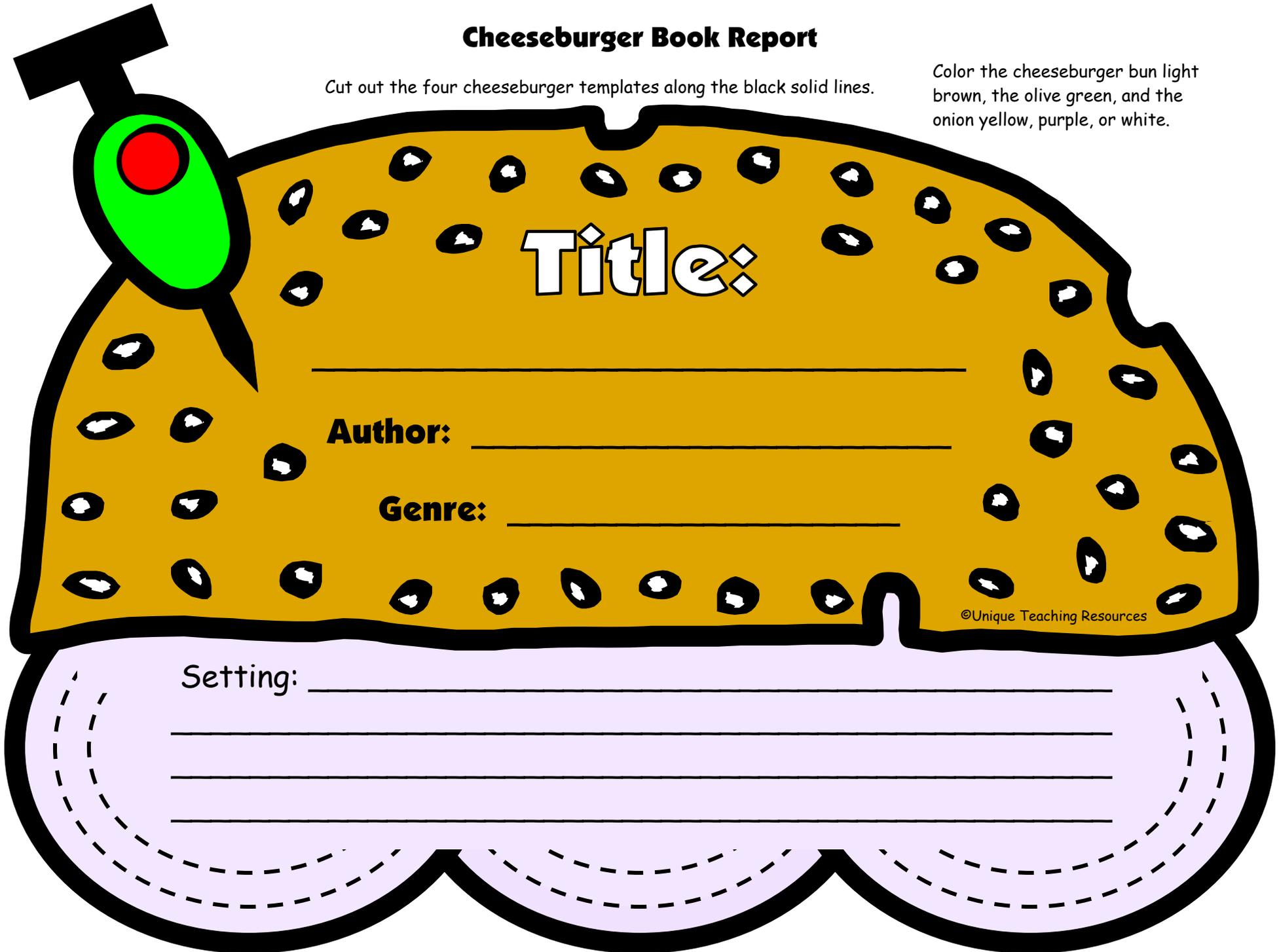
Color the meat brown and the bun light brown.



# Cheeseburger Book Report

Cut out the four cheeseburger templates along the black solid lines.

Color the cheeseburger bun light brown, the olive green, and the onion yellow, purple, or white.



**Title:** \_\_\_\_\_

**Author:** \_\_\_\_\_

**Genre:** \_\_\_\_\_

**Setting:** \_\_\_\_\_

\_\_\_\_\_  
\_\_\_\_\_  
\_\_\_\_\_

Color the lettuce green and the tomato red. Glue the bun and onion on top of the lettuce.

Main Character: \_\_\_\_\_

---

---

---

---

Plot: \_\_\_\_\_

---

---

---

---

# Cheeseburger Book Report

Color the cheese yellow or orange.  
Glue the tomato on top of the cheese.

Glue the cheese on top of the meat.

Conclusion: \_\_\_\_\_

\_\_\_\_\_

\_\_\_\_\_

\_\_\_\_\_

\_\_\_\_\_

My Favorite Part: \_\_\_\_\_

\_\_\_\_\_

\_\_\_\_\_

\_\_\_\_\_

Name: \_\_\_\_\_

Date: \_\_\_\_\_

Draw a picture in the middle of the bun.

Color the meat brown and the bun light brown.

